

SUPPLEMENTARY PAPER ON TECHNICAL GUIDANCE NOTE 1 (TGN 1) ADDRESSING OVERCOMING NEGATIVE SUCTION CONDITIONS

Option 1: Detailed specifications for vertical turbine fire pump for fire water supply

1. Background

-

Z U

H

_

ш

⊢ 0 2

ш

C

z

∢

۵

∍

ۍ ۲

∢

υ

z

т

с ш

F

z

O

с ш

٩

∢

۵.

T A R

z

ш

Σ ш

ر ۲

⊿ ⊃ Negative suction condition for fire protection system has been discussed during the Technical Sub Committee (TSC) meeting where TSC has agreed an alternative solution alongside with 03 regulatory requirements to address the negative suction condition of fire pump. The RSC has developed an independent implementation guidance based on the outcome of the discussion, which may aid industry in completing their remediation plan in a timely manner.

3 regulatory requirements are as below-

1. Where the top of the reservoir is accessible, and it has the required structural strength, a listed vertical turbine fire pump may be installed.

 Where there is an existing below ground reservoir, excavate a pit beside the reservoir such that a horizontal fire pump can be installed beside the reservoir at its lowest level.

3. The installation of an appropriately located water reservoir to facilitate a listed horizontal fire pump to be installed in a positive suction arrangement adjacent to the reservoir.

And alternative solution-

4. Install a header tank or break tank in a positive suction arrangement sized to supply the sprinkler system demand plus the inside hose stream allowance for a period not less than 20 minutes. The remaining required water supply may be in an accepted negative suction arrangement.

This supplementary paper to address and provide the technical specifications and implementation guidance on- "Where the top of the reservoir is accessible, and it has the required structural strength, a listed vertical turbine fire pump may be installed."

2. Standard Requirement/s:

Centrifugal pumps shall not be used where a static suction lift is required.

3. Implementation Guidance:

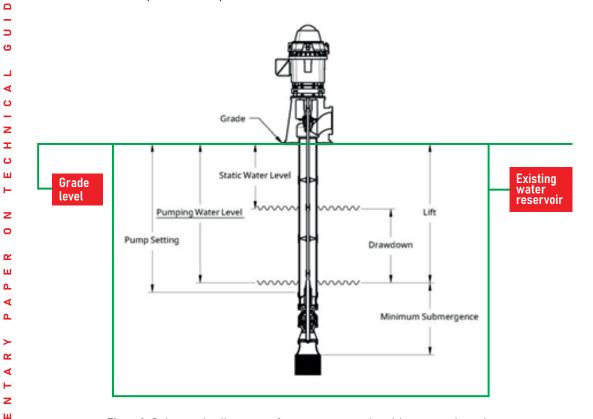
A. Structural integrity of water reservoir should be determined prior to the installation of vertical turbine pump on top of water reservoir whether the top slab and top slab supported by shear walls or vertical load bearing walls are adequate to bear the overall load of fire pumps with related equipment.

01



- B. Manufacturer's published instruction shall be followed to maintain the pump submergence requirements.
- C. Determine the capacity of existing water reservoir to comply with minimum 60 minutes (effective) duration for maximum fire protection system demand.
- D. Proper level and plumb are necessary to be ensured for the installation of vertical turbine fire pump. Top of water reservoir should be accessible and properly leveled.
- E. Source of water supply shall be adequate, dependable, and acceptable by the AHJ. Supplying wet pits are preferrable for water supplies from reservoirs or tanks.
- F. A suction pit needs to be constructed below the tank so that the total capacity of the tank can be used by the pump.

Condition 1: if the depth and area of existing water reservoir is adequate to maintain the minimum submergence requirement of vertical turbine pump as per the manufacturer's guidance and can provide minimum 60 minutes fire protection water supply duration, additional suction pit is not required.





Condition 2: if the depth and area of existing water reservoir is not adequate enough to maintain the minimum submergence requirement of vertical turbine pump as per the manufacturer's guidance and has the shortfall of providing minimum 60 minutes fire protection water supply duration, a suction pit is required below existing water reservoir. Determining the depth of suction pit depends upon the submergence requirements provided by the pump manufacturer.

02



-

z

G

н

ш

н

o z

ш

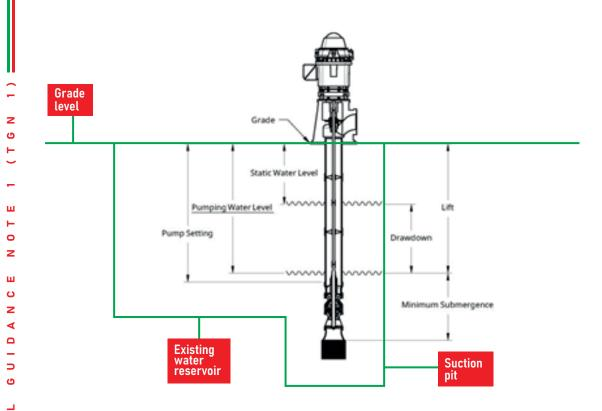
C

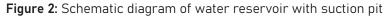
N N

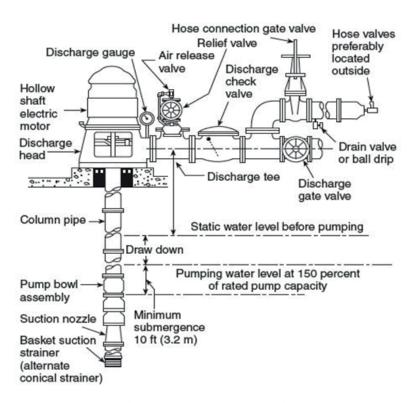
м П

۵

ч С







Note: The distance between the bottom of the strainer and the bottom of the wet pit should be one-half of the pump bowl diameter but not less than 12 in. (305 mm).

03

Figure 3: Vertical shaft turbine type pump installation in a well with minimum submergence requirement (reference: NFPA 20)



N I C A

т

C

ш

н

z

0

Ľ

ш

٩

А 4

A R

Ē

Z ш

Σ

ш

_

۵.

⊿ ⊃

••••••	Iqbal M Hussain (Managing Director & Acting Chief Safety Officer, RSC)
	Pantha Pallab Das (Team Leader & Fire Safety Engineer, Fire & Life Safety, RSC) Mohammad Ahsan Ullah (Acting Lead Engineer, Structural Safety, RSC
	Md. Hassan Nawazis (Deputy Lead Engineer, Fire & Life Safety, RSC) Md. Hasanuzzaman (Lead Engineer, Fire & Life Safety, RSC)
Protection Syste	ems. Ince Notes for Fire and Building Safety Remediation in Bangladesh
NFPA 25, Standa	ard for the Inspection, Testing, and Maintenance of Water-Based Fire
NFPA 20, Standa	ard for the Installation of Stationary Pumps for Fire Protection. Tanks for Private Fire Protection.
5. References	
	equirement accordingly.
	ertical turbine fire pump above to an existing water reservoir, which win with adequate guidance and knowledge on completing the remediation
	this supplementary paper provides detailed specifications/ guidance o
4. Recommen	dation:
fire protection	system in accordance with NFPA 25.
0. The installatio	on contractor is responsible for installation, testing & commissioning o
•	to the execution of this option.
	sting water reservoir to comply with the requirements of NFPA 22. ng and related hydraulic calculations must be accepted and reviewed b
NFPA 20 Chap	
L. Standard insta	allation of vertical turbine fire pump must comply to the requirement c
K. Equipment pr Section 4.12.	otection of fire pump room must be ensured according to NFPA 20
	m must comply to the requirement of NFPA 20 Chapter 7 Section 7.4.1
3) Orientation	of pump to suction piping
2) Clearance f	or electrical equipment
1) Clearances	for installation and maintenance
	standard size (length, width, and height) of fire pump room to fit all uipment and adequate to accommodate-
H. Hydraulic calo turbine fire pu	culation shall be performed considering the exact suction head of vert imp.



((04))------